Coupler, 10dB 5 MHz - 1200 MHz

Features

- 10dB coupling ratio
- Surface mount
- Available on tape and reel
- ♦ 260°C reflow compatible
- RoHS Compliant and Pb free
- Excellent temperature stability
- \blacklozenge Can be used on 50 and 75 systems
- Suitable for all CATV, Broadband and FTTx applications.



Electrical Specifications: $Z_0 = 75\Omega$, $T_A = 25^{\circ}C$, $P_{in} = 0dBm$

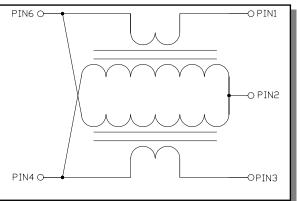
Parameter	Conditions	Units	Min	Тур	Max
Frequency Range		MHz	5		1200
Impedance		Ω		75	
Coupling Ratio		dB		10	
Coupling (Pin 3 to 1)	5 - 1200 MHz	dB	-	10.0	±0.5
Main Line Loss (Pin 3 to 4)	5 - 500 MHz 500 - 1200 MHz	dB dB		1.1 1.3	1.2 1.6
Isolation (Pin 3 to 6)	5 - 1000 MHz 1000 - 1200 MHz	dB dB	20 18	22 21	
Return Loss: Input (Pin 3)	5 - 1200 MHz	dB	17	27	-
Return Loss: Coupling (Pin 1)	5 - 1200 MHz	dB	17	26	-
Return Loss: Output (Pin 4)	5 - 1000 MHz 1000 - 1200MHz	dB dB	20 17	23 20	

Pin Configuration

1

Pin No.	Function	
1	Coupled	
2	Ground	
3	Input	
4	Output	
5	Not Connected (ground)	
6	Isolated	

Schematic



ADVANCED: Data Sheets contain information regarding a product M/A-COM Technology Solutions is considering for development. Performance is based on target specifications, simulated results, and/or prototype measurements. Commitment to develop is not guaranteed. PRELIMINARY: Data Sheets contain information regarding a product M/A-COM Technology

North America Tel: 800.366.2266
Europe Tel: +353.21.244.6400
India Tel: +91.80.43537383
Visit www.macomtech.com for additional data sheets and product information.

PRELIMINARY: Data Sheets contain information regarding a product M/A-COM Technology Solutions has under development. Performance is based on engineering tests. Specifications are typical. Mechanical outline has been fixed. Engineering samples and/or test data may be available. Commitment to produce in volume is not guaranteed.

M/A-COM Technology Solutions Inc. and its affiliates reserve the right to make changes to the product(s) or information contained herein without notice.

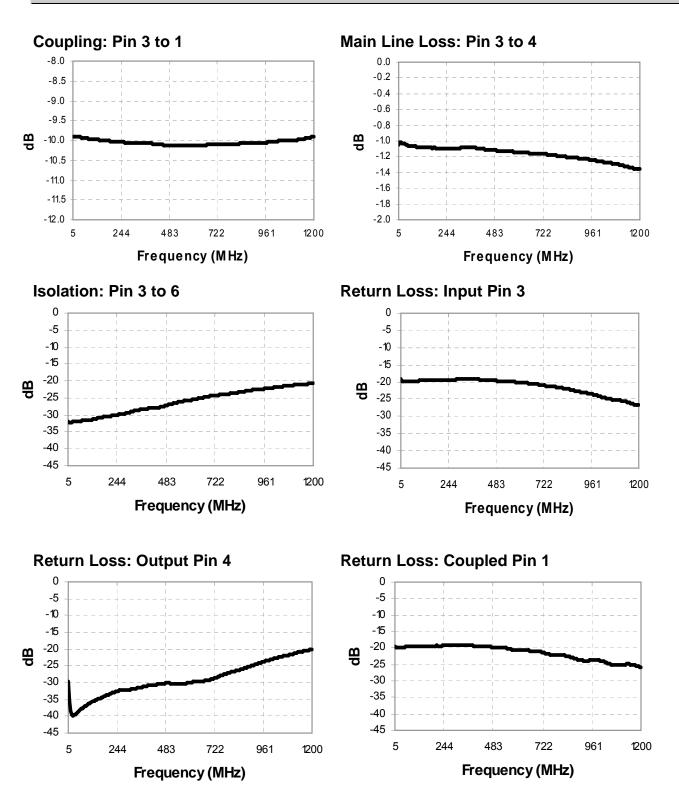


Rev. V1



Coupler, 10dB 5 MHz - 1200 MHz

Rev. V1



Electrical Specifications: $Z_0 = 75\Omega$, $T_A = 25^{\circ}C$, $P_{in} = 0dBm$

2

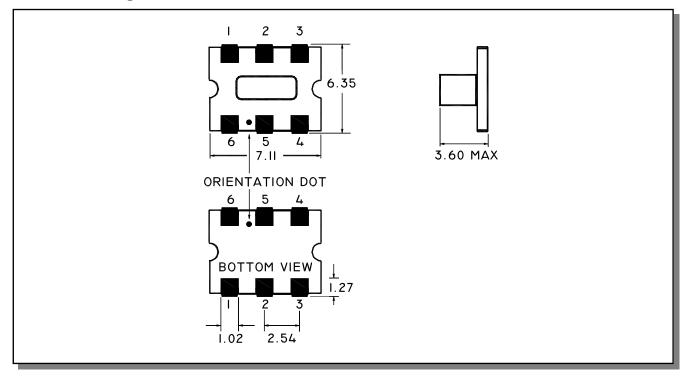
ADVANCED: Data Sheets contain information regarding a product M/A-COM Technology Solutions is considering for development. Performance is based on target specifications, simulated results, and/or prototype measurements. Commitment to develop is not guaranteed.

PRELIMINARY: Data Sheets contain information regarding a product M/A-COM Technology Solutions has under development. Performance is based on engineering tests. Specifications are typical. Mechanical outline has been fixed. Engineering samples and/or test data may be available. Commitment to produce in volume is not guaranteed.

- North America Tel: 800.366.2266 • Europe Tel: +353.21.244.6400 • India Tel: +91.80.43537383 • China Tel: +86.21.2407.1588
- M/A-COM Technology Solutions Inc. and its affiliates reserve the right to make changes to the product(s) or information contained herein without notice.
- Visit www.macomtech.com for additional data sheets and product information.

Coupler, 10dB 5 MHz - 1200 MHz

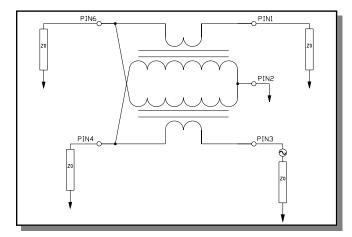
Outline Drawing



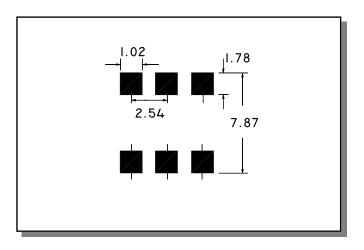
- 1. Dimensions in mm.
- 2. Tolerance: ±0.2mm unless otherwise noted.
- 3. Model number and lot code printed on reel.
- 4. Plating Finish: ENIG gold on Nickel

Application Circuit

3



Recommended Footprint



ADVANCED: Data Sheets contain information regarding a product M/A-COM Technology Solutions is considering for development. Performance is based on target specifications, simulated results, and/or prototype measurements. Commitment to develop is not guaranteed. PRELIMINARY: Data Sheets contain information regarding a product M/A-COM Technology

India Tel: +91.80.43537383
China Tel: +86.21.2407.1588
Visit www.macomtech.com for additional data sheets and product information.

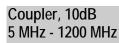
• North America Tel: 800.366.2266 • Europe Tel: +353.21.244.6400

PRELIMINARY: Data Sheets contain information regarding a product M/A-COM Technology Solutions has under development. Performance is based on engineering tests. Specifications are typical. Mechanical outline has been fixed. Engineering samples and/or test data may be available. Commitment to produce in volume is not guaranteed.



Rev. V1

M/A-COM Technology Solutions Inc. and its affiliates reserve the right to make changes to the product(s) or information contained herein without notice.





Tape & Reel Information

Parameter	Units	Value	
Qty per reel	-	900	
Reel size	mm	330	
Tape width (W)	mm	16.0	
Pitch (P ₁)	mm	12.0	
A ₀	mm	6.7	
B ₀	mm	7.4	
K ₀	mm	3.1	
Orientation	-	F15	
Reference Application Note ANI-019 for orientation			

Ordering Information

Part Number	Description
MACP -010414-CA0370	Tape & Reel
MACP -010414-CA03TB	Customer Evaluation Board

Recommended Maximum Ratings

Parameter	Units	Min	Max
Input Power	mW		250
DC Current	mA		200
Operating Temperature Range	°C	-40	+85
Storage Temperature Range	°C	-55	+125

Temperature data available on request

ECO History

Rev	Date	Description	ECO
V1	18 Aug 2010	Released	20101117

⁴

ADVANCED: Data Sheets contain information regarding a product M/A-COM Technology Solutions is considering for development. Performance is based on target specifications, simulated results, and/or prototype measurements. Commitment to develop is not guaranteed. **PRELIMINARY:** Data Sheets contain information regarding a product M/A-COM Technology Solutions has under development. Performance is based on engineering tests. Specifications are

typical. Mechanical outline has been fixed. Engineering samples and/or test data may be available. Commitment to produce in volume is not guaranteed.

• North America Tel: 800.366.2266 • Europe Tel: +353.21.244.6400 • India Tel: +91.80.43537383 • China Tel: +86.21.2407.1588

Visit www.macomtech.com for additional data sheets and product information.

M/A-COM Technology Solutions Inc. and its affiliates reserve the right to make changes to the product(s) or information contained herein without notice.